

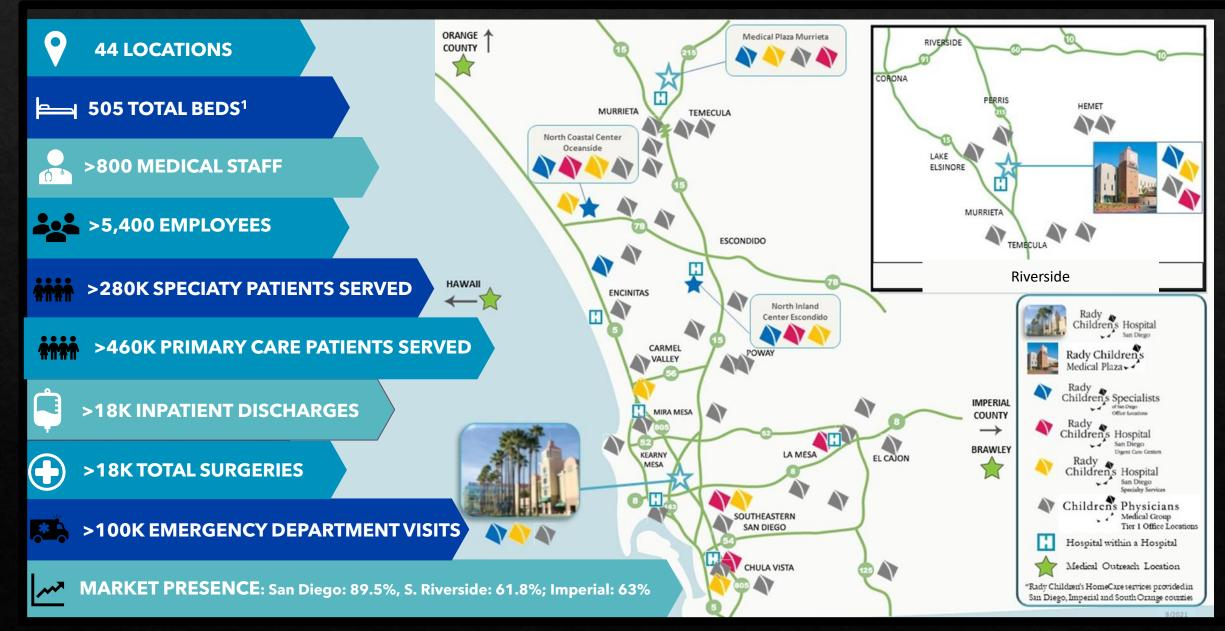
Health Information Exchange and Other Cool Things

Today's Agenda

- ♦ About Rady Children's
- ♦ Health Information Exchange
- ♦ Other Cool Stuff



2023



1 Office of Statewide Planning and Development Report Annual Reports; refers to 2020 licensed beds | 2 2020 OSHPD market presence inpatient discharges data for ages 0-17


Interoperability: Benefits of Information Exchange

Health Information Exchange in San Diego

Anupam Goel, M.D.



Ted Chan, M.D.

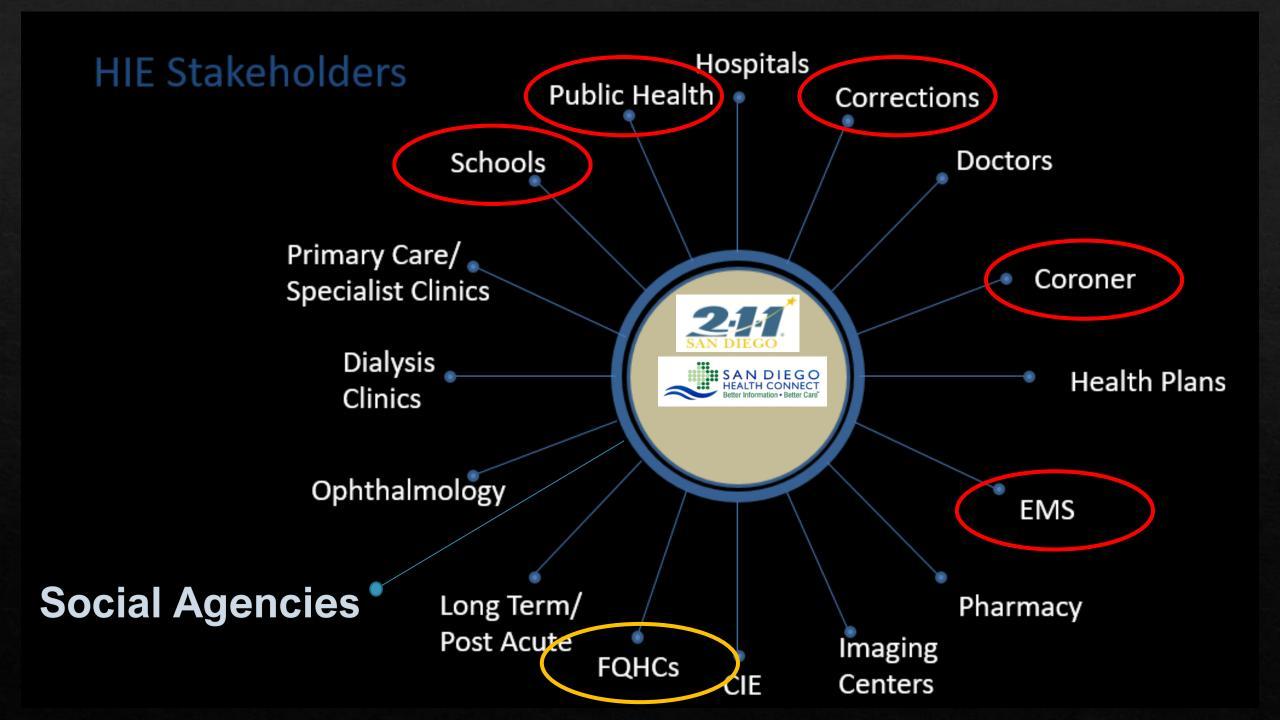


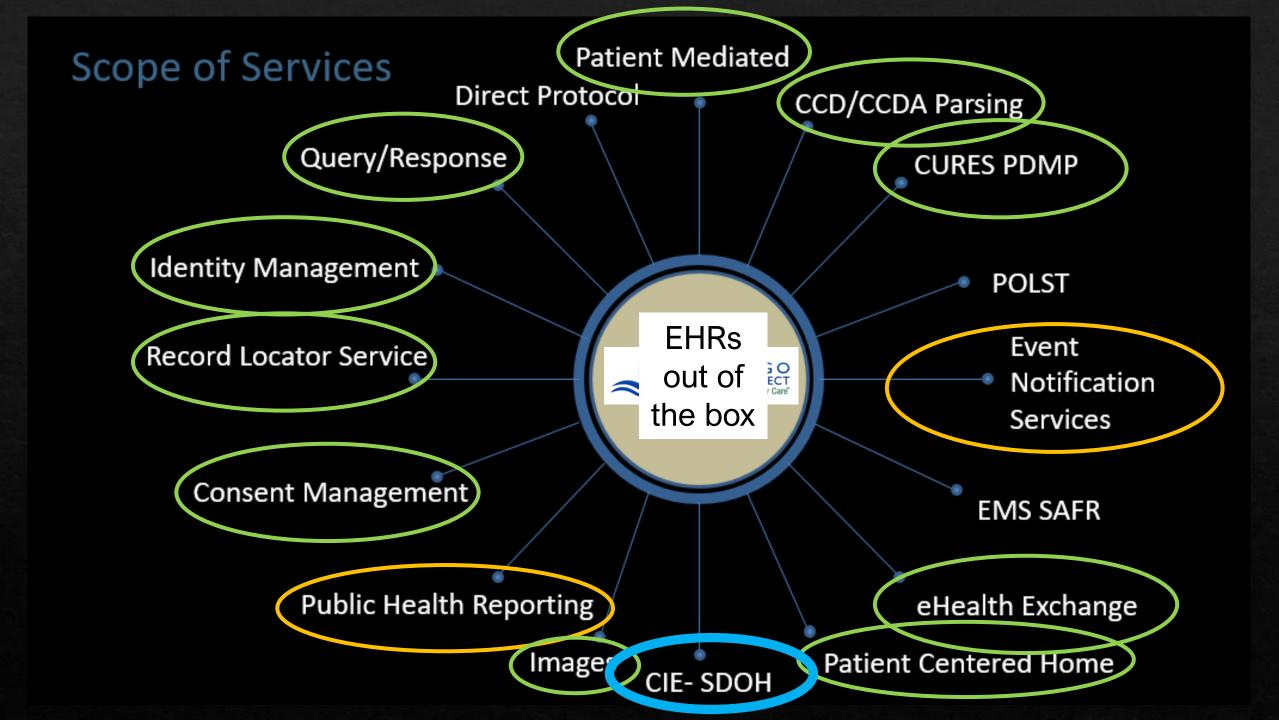


The Office of the National Coordinator for Health Information Technology

> **SANDIEGO HEALTH CONNECT** Better Information • Better Care[®]







It's an AND, not an OR... for now...

Global Edition Interoperability

Epic's Care Everywhere interoperability platform shows big jump in data exchange

The electronic health record giant said that health systems had shared more than 221 million patient records in a onemonth period this fall.





Our HIE patterns

Patient Records Exchanged

You've exchanged patient records with organizations spanning



STATES

►

►

Darker shading indicates higher exchange volume

1,879,109

- - Patient Record Exchanges in 2023 YTD

5,425,984

21,771,662

Patient Record Exchanges in 2022

Patient Record Exchanges Since Care Everywhere Go-Live in 2010

| Top Trading Partners | Sent Received |
|--|---------------|
| Kaiser Permanente Southern California | 1,344,002 |
| Scripps Health | 1,253,794 |
| UC Health (San Diego / Irvine / Riverside) and Affiliates 797,198 | |
| Sharp HealthCare 310,514 | |
| OCHIN 251,567 | |
| Pacific Dental Services 176,388 | |
| Clinics using NextGen 158,912 | |

EHRs talk to one another

Extending Beyond the Care Everywhere Network

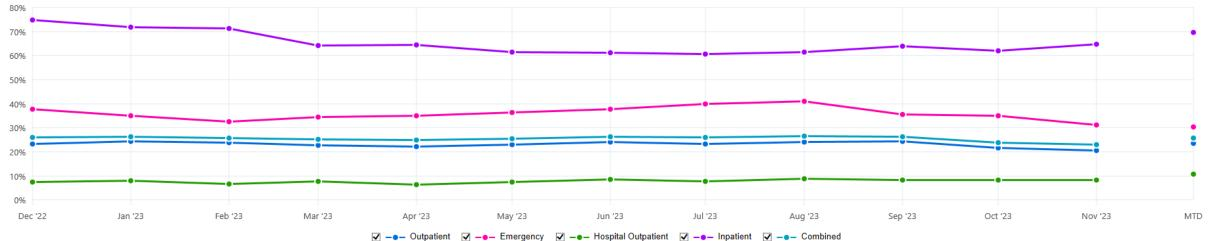
TEFCA Peer Group Adoption Trusted Exchange Framework & Common Agreement Expand and simplify interoperability by joining this nationwide framework established by ONC. Top Carequality Networks by Exchange Volume Sent Received (Live since: Nov 18, 2016) eClinicalWorks 164,708 NextGen 158,912 CommonWell 138,866 athenahealth 84.881 Kno2 7,426 Health Gorilla 1,045 Federal Connections Peer Group Adoption YES DOD & VA 14/37 YES SSA 17/37 Non-Treatment Use Cases Peer Group Adoption 22/36 Paver Platform 4/37

The world has changed!!

Streamlining Incoming Referrals Bottom 25% Middle 50% V You Median Best 25% **Electronic Referrals Received** 60,831 30.2% Percent of **Overall Volume** 30% 130.2% 0% 3% 13% Received from EpicCare Link 18% Processed Using Care Everywhere Referral Mgmt 12% Processed Manually Using Electronic Messaging 0% Received via Fax or Phone 70% Features Impacting Your Exchange Peer Group Adoption **Effective Authorization Policy** 39/41 Shared Provider Directory 23/37 Automatic Electronic Referral Management YES 14/45

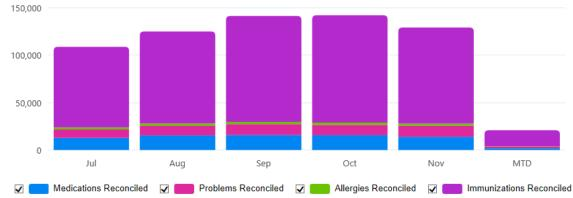
CE Usage (Document Viewed or Outside Info Reconciled During Encounter)

Percentage of encounters where new/updated Care Everywhere documents were received for a patient and a clinician either viewed Care Everywhere document(s) or reconciled outside discrete data before the encounter ended (past 12 months and month to date).



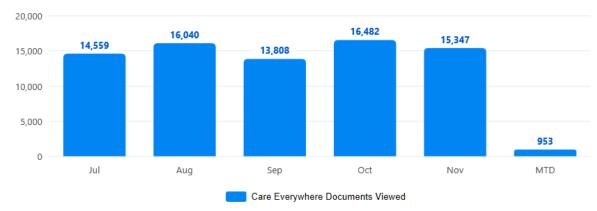
CE Overall Volume of Outside Info Reconciled

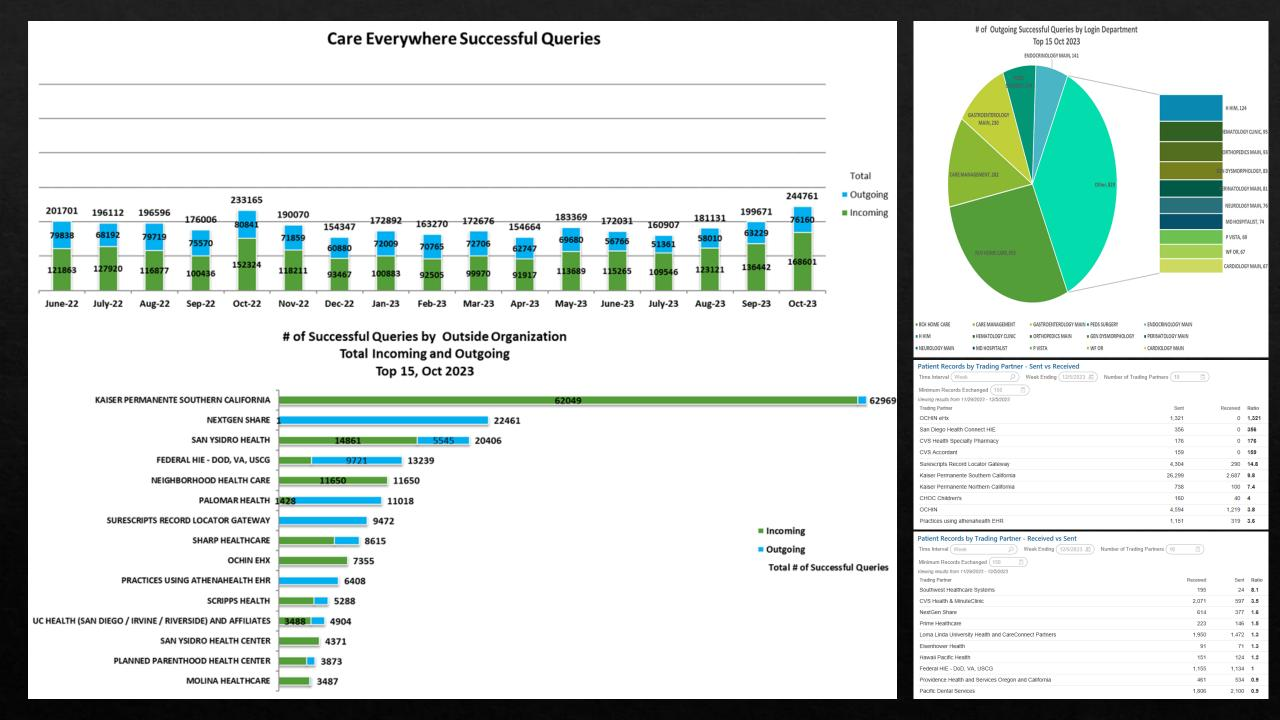
Total volume of outside discrete data items reconciled at organization over the past five months and month to date. Includes allergies, medications, immunizations, and problems.

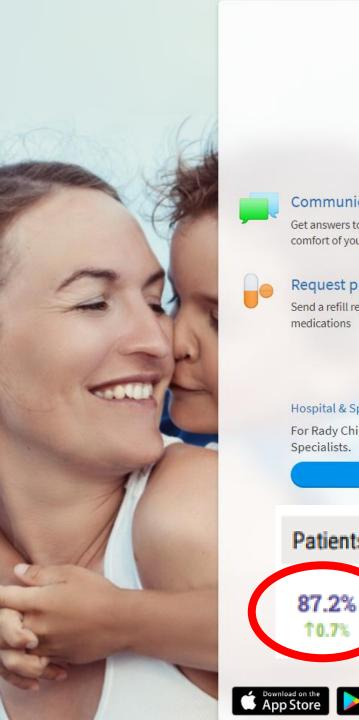


CE Overall Volume of Documents Viewed

Total volume of Care Everywhere documents viewed at organization over the past five months and month to date.







MyChart, at Rady Children's Logins 498,435 Nov MyChart Username What can you do with MyChart? Password Communicate with your doctor Access your test results Get answers to your medical questions from the No more waiting for a phone call or letter - view your comfort of your own home results and your doctor's comments within days Forgot username? Forgot password? **Request prescription refills** Manage your appointments New User? Send a refill request for any of your refillable Schedule your next appointment, or view details of Sign up now your past and upcoming appointments Pay Online? Resources Pay As Guest Pediatric Pay Hospital & Specialty Pay For Rady Children's Hospital and Rady Children's For Children's Primary Care Medical Group. Price Estimator Tool Pay Bills Estimate price **Pay Bills** Want to know how much you may pay for a service before speaking to someone? Please use our estimates tool to Patients Seen 3+ Times with a MyChart Account (Past 12 months) determine a potential range of prices you may be charged for a specific service. If there are advanced questions or you would like to speak to someone, Please 75% call 858-576-1700 and ask for the Patient

MyChart = Epic MyChart⁸ licensed from Epic Systems Corporation, © 1999 - 2022.

Financial Services department to the

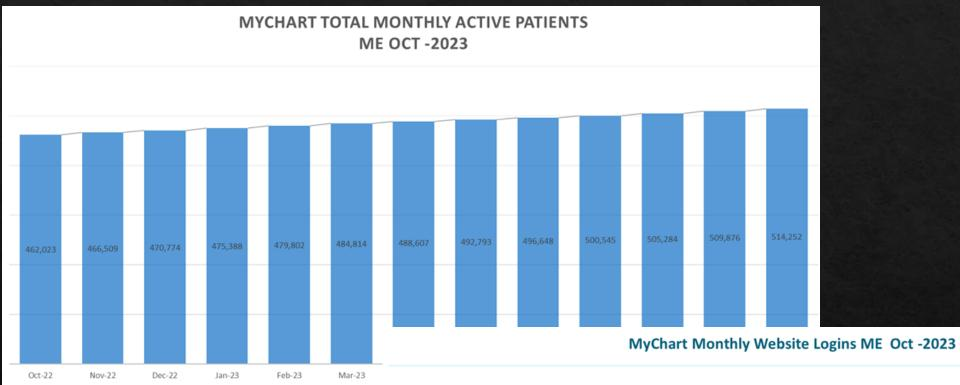
agent.

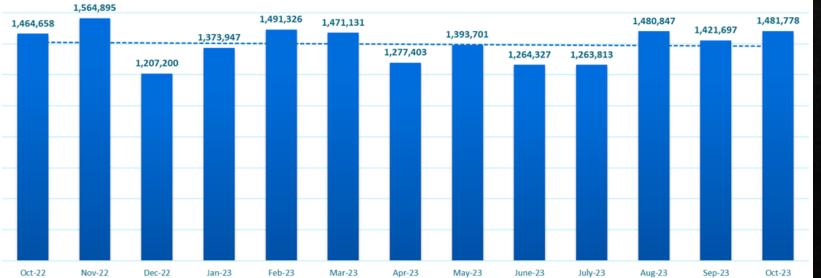
Ver en Español

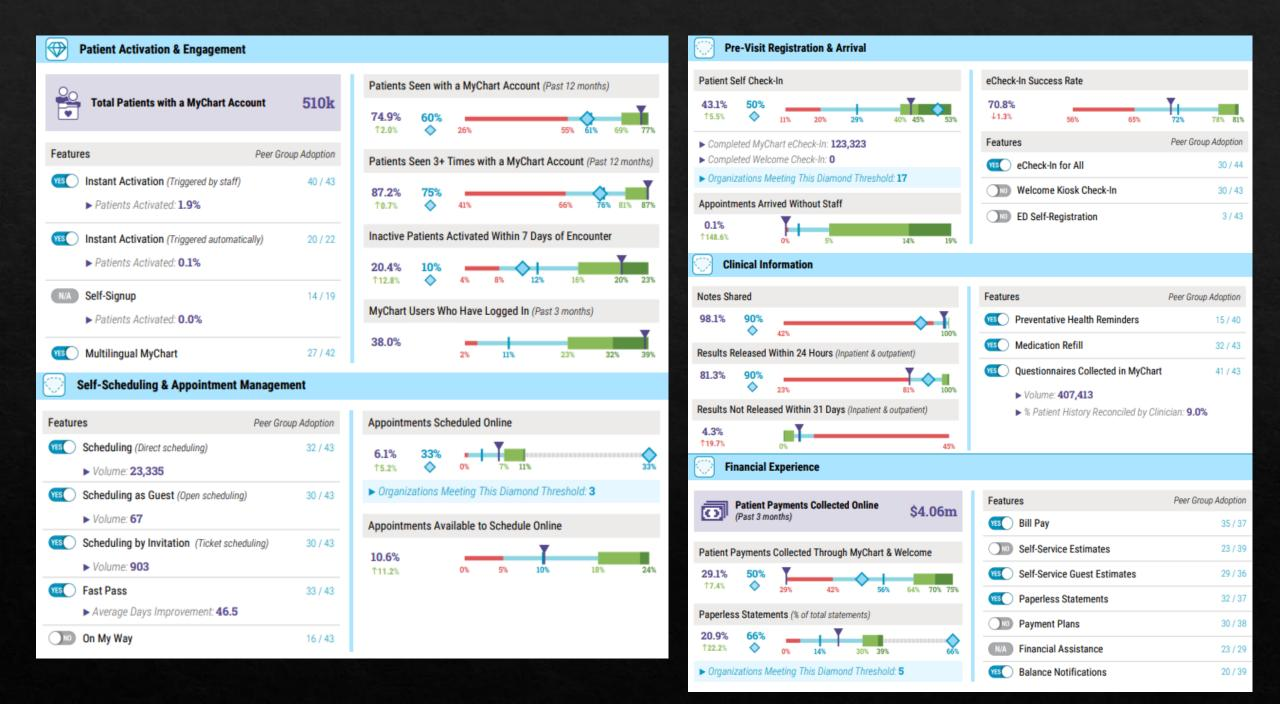
Interoperability Guide FAQs Privacy Policy Terms and Conditions High Contrast Theme

66%

Google Play







Payer Platform

- N/A Coverage Search
 - Clinical Data Exchange
 - Additional Detail Requests
 - Health Plan Clinical Summary
 - Prior Authorization
 - Clinical Analytics Document
 - ADT Notifications
 - Ocare Gaps Exchange
 - Claims Exchange
 - Networks & Ratings Exchange



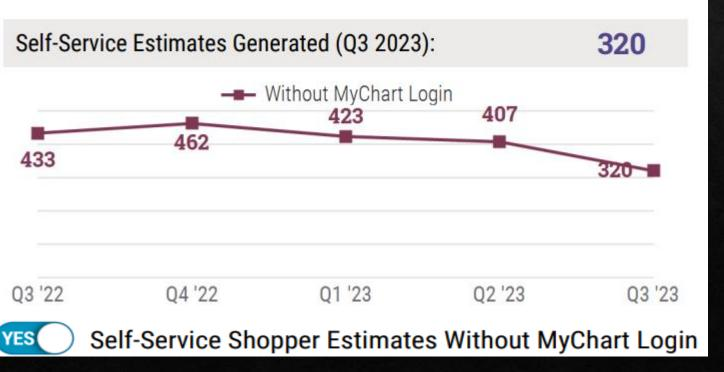
Appointment Notifications

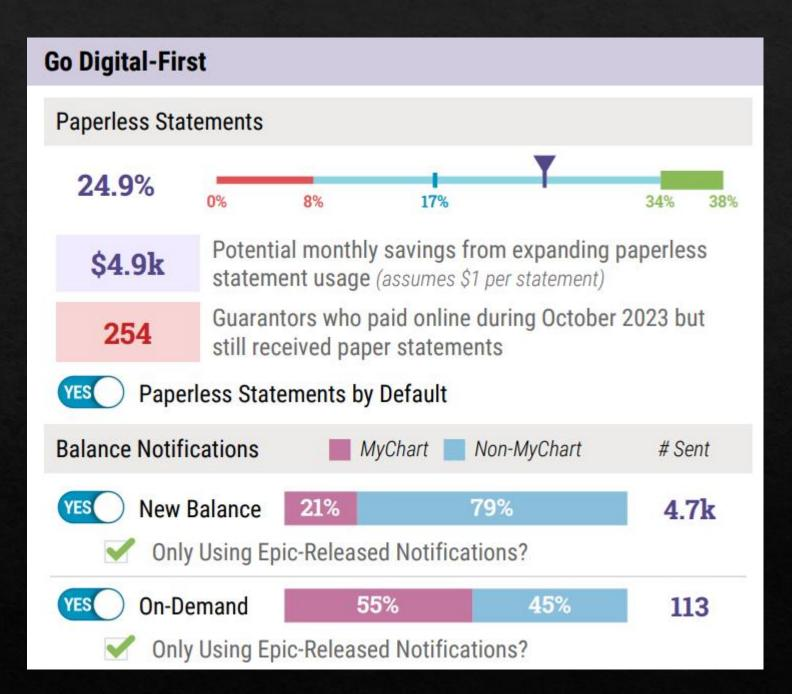
Transparency for Price Shoppers

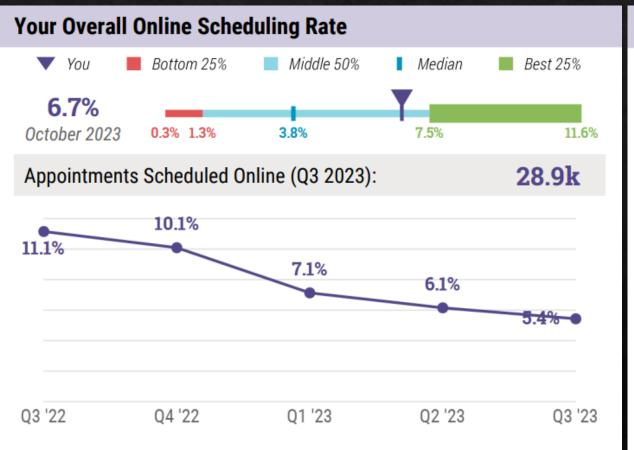


View your organization's MyChart page for self-service estimates.

Estimate templates enabled for self-service: 415

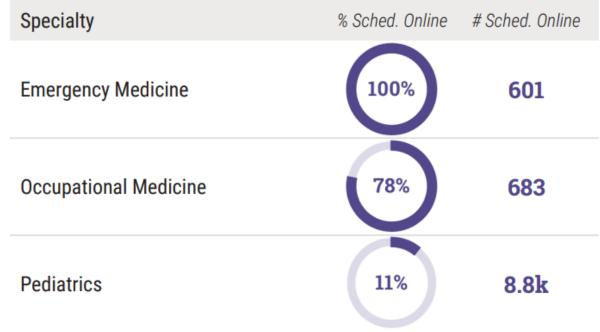







Your Top Performing Specialties

Your specialties with the highest online scheduling rates during October 2023. Only includes specialties with at least 50 appointments.



What is Next: A cool thing or two...



In the Future... Integration of IoMT

- Falls and loss of consciousness
- Weight monitoring
- Heart rate and electrophysiology (ECG)
- Glucose monitoring
- Home air quality
- Oxygen saturation monitoring
- Asthma rescue/maintenance inhaler use
- Medication adherence
- Physical activity tracking







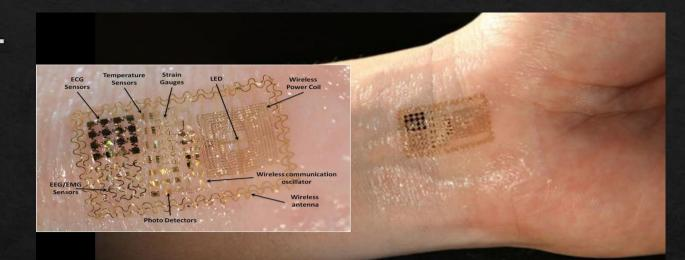












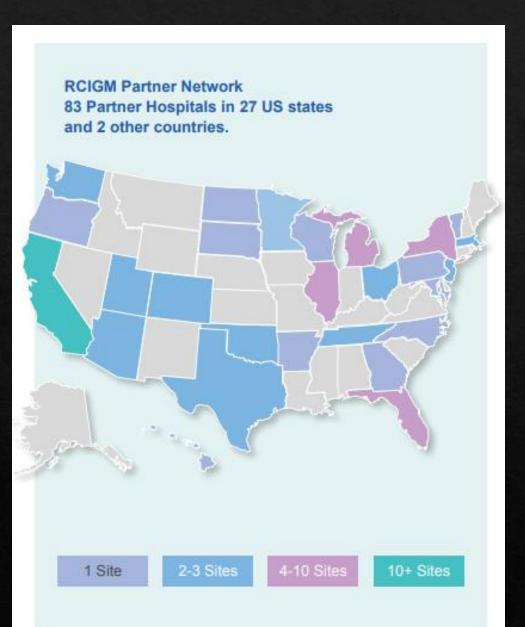




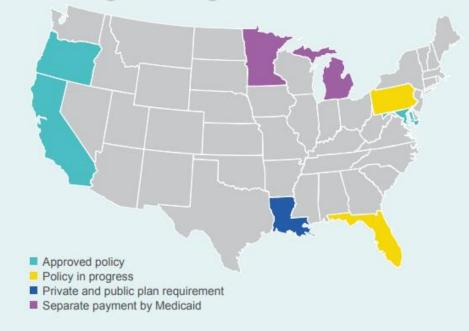








Advancing Coverage and Reimbursement



CA: July 2021, Governor signed AB133; Medicaid rWGS policy includes patients ≤ 1 year of age in ICU (effective January 1, 2022); increased rate to MCOs.

LA: Medicaid rWGS policy effective August 1, 2022 and all-plan rWGS coverage effective January 1, 2023; includes patients ≤ 1 year of age in ICU or pediatric care unit.

MD: Medicaid rWGS policy effective January 1, 2022; includes patients ≤ 1 year of age admitted to or recently discharged from NICU. MI: Medicaid rWGS policy effective September 1, 2022; includes patients ≤ 1 year of age in ICU.

MN: Medicaid rWGS policy effective April 1, 2022; includes pediatric population in ICU.

OR: Medicaid rWGS policy effective January 1, 2022; includes patients ≤ 1 year of age in ICU.





4,000+

WGS to date

ultra-rapid Whole Genome Sequencing



つつつつ 2-3 Day TAT

Begin **NGS**

to end the diagnostic odyssey

Newborn Screening by Genome Sequencing FY22

Stage 4 (2024) 1** Assessment of clinical and cost effectiveness 20,000 newborns 600 disorders

Stage 2 (H2:2022) Test Minimal Viable Product 200 newborns 400 disorders

Consortium Announced

Stage 3 (2023) Scale to 5 sites 2000 newborns 500 disorders

Stage 1 (2021 - H1:2022) Prototype / Feasibility 350 disorders Consortium Introduction Stage 6 Standard of Care ~1,000 Disorders 3.7M US newborns 140M global newborns

Stage 5 (2025 – 2026) Commercialization 1,000,000 newborns 750 disorders



Vielen Rady Dank? Childrens **THANK YOU!**

Albert Oriol CIO Rady Children's Hospital San Diego @RadyCIO

Innovation in every moment